# Attingham





# MOUNTS Standard Double Standard Triple Standard Quad Standard Deep Duo Spacer or 3D Duo Spacer Fillet Duowrap

### Mount combinations

Widdlic Collidinations				
MOUNTS	MEDIUM	LARGE		
Paperwrap				
3D-Groove	/	<b></b>		
Atoll				
Double Groove	<b>_</b>	<b>_</b>		
Luxe	<b>V</b>	<b></b>		
Double Luxe	$\overline{}$	$\sqrt{}$		
Fillet Overlay				
Spacer Overlay				
Paperwrap Overlay				
Duo Overlay	/	<b>_</b>		

# Cadre







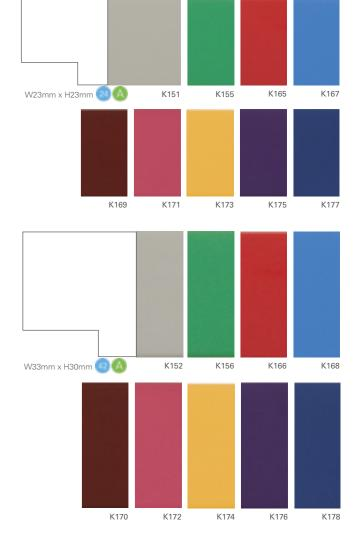


W72mm x H29mm





# Confetti





### Mount combinations


MOUNTS	MEDIUM	LARGE	SQUARE	
Standard		<b>√</b>	<b>_</b>	
Double Standard	/	$\sqrt{}$	_	
Triple Standard	_/	<b>_</b>	<b>_</b>	
Quad Standard	_/	<b>_</b>	<b>_</b>	
Deep	$\sqrt{}$	$\sqrt{}$	/	
Duo	_/	$\sqrt{}$	_	
Spacer or 3D		<b>_</b>	<b>_</b>	
Duo Spacer		<b>_</b>	<b>_</b>	
Fillet				
Duowrap	/	_/	_/	

MOUNTS	MEDIUM	LARGE	SQUARE
Paperwrap		$\sqrt{}$	<b>_</b>
3D-Groove	/	$\sqrt{}$	<b>-</b>
Atoll			<b>_</b>
Double Groove	<b>√</b>	<b>_</b>	_
Luxe	/	<b>V</b>	<b>_</b>
Double Luxe	<b>/</b>	<b>-</b>	_
Fillet Overlay			
Spacer Overlay		$\sqrt{}$	<b>_</b>
Paperwrap Overlay			_
Duo Overlay	$\sqrt{}$	$\sqrt{}$	<b>V</b>

MOUNTS	SMALL	MEDIUM	MC
Standard	$\sqrt{}$	$\sqrt{}$	Pa
Double Standard	$\sqrt{}$	$\sqrt{}$	3D
Triple Standard	$\sqrt{}$	_	Ato
Quad Standard	$\sqrt{}$	<b></b>	Do
Deep	$\checkmark$	<b>-</b>	Lu
Duo	$\sqrt{}$	$\sqrt{}$	Do
Spacer or 3D	$\sqrt{}$	$\sqrt{}$	Fill
Duo Spacer	<b>_</b>	_	Sp
Fillet	<b>_</b>	<b>_</b>	Pa
Duowrap	$\sqrt{}$	$\sqrt{}$	Du

WIGOTIC COTTION INCLIDES				
SMALL	MEDIUM			
$\checkmark$	_			
$\sqrt{}$	$\sqrt{}$			
	$\sqrt{}$			
$\sqrt{}$	<b></b>			
$\sqrt{}$	$\sqrt{}$			
$\sqrt{}$	$\sqrt{}$			
$\sqrt{}$	<b></b>			
$\sqrt{}$	<b></b>			
	_			
$\sqrt{}$	$\sqrt{}$			

# Delta







# Ember



### Mount combinations

MOUNTS	MEDIUM	LARGE
Standard	<b>/</b>	<b>√</b>
Double Standard	/	<b>V</b>
Triple Standard	/	<b>/</b>
Quad Standard	<b>/</b>	
Deep	<b>/</b>	<b>_</b>
Duo	/	<b>_</b>
Spacer or 3D	/	
Duo Spacer	<b>/</b>	
Fillet		
Duowrap	/	_/

MOUNTS	MEDIUM	LARGE
Paperwrap	_	
3D-Groove	/	
Atoll	<b>_</b>	
Double Groove	$\sqrt{}$	$\sqrt{}$
Luxe	/	$\sqrt{}$
Double Luxe	<b>_</b>	<b>V</b>
Fillet Overlay		
Spacer Overlay	$\sqrt{}$	
Paperwrap Overlay	_	
Duo Overlay	<b>V</b>	

MOUNTS	MEDIUM	LARGE
Standard	$\sqrt{}$	$\sqrt{}$
Double Standard	$\sqrt{}$	$\sqrt{}$
Triple Standard	$\sqrt{}$	<b>_</b>
Quad Standard		
Deep	$\sqrt{}$	$\sqrt{}$
Duo		
Spacer or 3D		
Duo Spacer		
Fillet		
Duowrap		

IVIOUITE COIT	110115	
MOUNTS	MEDIUM	LARGE
Paperwrap		
3D-Groove		
Atoll		
Double Groove	<b>_</b>	<b></b>
Luxe	$\sqrt{}$	<b></b>
Double Luxe		
Fillet Overlay		
Spacer Overlay		
Paperwrap Overlay		
Duo Overlav		

### Essence









### Gower



#### Mount combinations

\*Wenge Large discontinued

MOUNTS	MEDIUM	LARGE	SQUARE
Standard	/	<b></b>	<b>_</b>
Double Standard	/	<b>_</b>	<b>_</b>
Triple Standard	<b>/</b>	<b>_</b>	<b>-</b>
Quad Standard	_	$\sqrt{}$	$\sqrt{}$
Deep	/	/	<b></b>
Duo	_	<b>_</b>	<b>_</b>
Spacer or 3D	_/	_	<b>_</b>
Duo Spacer	<b>-</b>	<b></b>	$\sqrt{}$
Fillet			
Duowrap	/	<b>_</b>	<b>V</b>

MOUNTS	MEDIUM	LARGE	SQUARE
Paperwrap	$\sqrt{}$	$\checkmark$	<b>√</b>
3D-Groove	$\sqrt{}$	$\sqrt{}$	<b>V</b>
Atoll			<b>_</b>
Double Groove	$\sqrt{}$	$\sqrt{}$	$\sqrt{}$
Luxe	/	<b>_</b>	<b>V</b>
Double Luxe	/	/	$\sqrt{}$
Fillet Overlay			
Spacer Overlay	$\sqrt{}$	$\sqrt{}$	$\sqrt{}$
Paperwrap Overlay			<b>V</b>
Duo Overlay	_	<b>V</b>	V

### Information

These mouldings have a natural hardwood veneer. The appearance of natural wood is not constant. At point of order there may be variances in both colour and grain. With age, all finishes will oxidise and darken.


#### Mount combinations

MOUNTS	SMALL	DEEP	MEDIUM	SQUARE
Standard	<b>-</b>	<b>√</b>	<b>_</b>	$\sqrt{}$
Double Standard	<b>/</b>	<b>V</b>	/	<b>_</b>
Triple Standard		$\sqrt{}$	$\sqrt{}$	<b>-</b>
Quad Standard		$\sqrt{}$		$\sqrt{}$
Deep	V	<b>_</b>	/	<b>_</b>
Duo		<b>V</b>	/	$\sqrt{}$
Spacer or 3D		$\sqrt{}$		<b>-</b>
Duo Spacer		<b>V</b>		<b>V</b>
Fillet				
Duowrap		<b>√</b>	<b>_</b>	<b>√</b>

	WIGOTIC COTTION TO COTTO			
MOUNTS	SMALL	DEEP	MEDIUM	SQUARE
Paperwrap		<b>-</b>		<b>_</b>
3D-Groove		<b></b>		/
Atoll		<b>_</b>		<b>_</b>
Double Groove			$\sqrt{}$	<b>_</b>
Luxe		/	/	<b>_</b>
Double Luxe		<b>1</b>	<b>_</b>	_
Fillet Overlay				
Spacer Overlay		<b>/</b>		$\sqrt{}$
Paperwrap Overlay	/	/		<b></b>
Duo Overlay		V		<b></b>

W40mm x H30mm

### Havana



### Mount combinations


MOUNTS	MEDIUM	MOUNTS
Standard	$\sqrt{}$	Paperwrap
Double Standard	<b>-</b>	3D-Groove
Triple Standard	$\sqrt{}$	Atoll
Quad Standard	<b>_</b>	Double Groov
Deep	$\sqrt{}$	Luxe
Duo	<b>-</b>	Double Luxe
Spacer or 3D	$\sqrt{}$	Fillet Overlay
Duo Spacer	_	Spacer Overla
Fillet		Paperwrap Ov
Duowrap	V	Duo Overlay

MOUNTS	MEDIUM
Paperwrap	_
3D-Groove	/
Atoll	$\sqrt{}$
Double Groove	_
Luxe	_
Double Luxe	_
Fillet Overlay	
Spacer Overlay	<b>_</b>
Paperwrap Overlay	_
Duo Overlay	<b></b>



# Lakeside





### Mount combinations

MOUNTS	MEDIUM	
Standard	$\sqrt{}$	
Double Standard	<b>_</b>	
Triple Standard	/	
Quad Standard	/	
Deep	$\sqrt{}$	
Duo	<b>_</b>	
Spacer or 3D	<b>_</b>	
Duo Spacer	<b>_</b>	
Fillet		
Duowrap	<b></b>	

MOUNTS	MEDIUM
Paperwrap	_
3D-Groove	_
Atoll	
Double Groove	_
Luxe	$\sqrt{}$
Double Luxe	
Fillet Overlay	
Spacer Overlay	<b>_</b>
Paperwrap Overlay	
Duo Overlay	<b></b>

# Kendal




### Mount combinations

MOUNTS	MEDIUM
Standard	<b>_</b>
Double Standard	<b>_</b>
Triple Standard	_
Quad Standard	_
Deep	<b></b>
Duo	<b>_</b>
Spacer or 3D	$\sqrt{}$
Duo Spacer	<b></b>
Fillet	
Duowrap	<b>_</b>

MOUNTS	MEDIUN
Paperwrap	<b>√</b>
3D-Groove	_
Atoll	
Double Groove	<b>_</b>
Luxe	$\sqrt{}$
Double Luxe	$\sqrt{}$
Fillet Overlay	
Spacer Overlay	$\sqrt{}$
Paperwrap Overlay	
Duo Overlay	$\sqrt{}$

# Madrid









			MOUITE COIT	MIIII	UOHS
INTS	MEDIUM	LARGE	MOUNTS	MEDIUM	LARGE
ndard	$\sqrt{}$	<b></b>	Paperwrap		
ble Standard	$\sqrt{}$	_	3D-Groove		<b>_</b>
e Standard		<b>_</b>	Atoll		
d Standard		<b>_</b>	Double Groove	<b>_</b>	<b>√</b>
p	$\sqrt{}$	$\sqrt{}$	Luxe	<b>_</b>	<b>_</b>
		$\sqrt{}$	Double Luxe		<b>V</b>
cer or 3D			Fillet Overlay		
Spacer			Spacer Overlay		
t			Paperwrap Overlay		
wrap		<b>V</b>	Duo Overlay		_/

# Maine








### Mount combinations

WIOOHI COHIOHIOCIONS					
MOUNTS	SMALL	MEDIUM	LARGE		
Standard	<b>V</b>	/	$\sqrt{}$		
Double Standard	<b>_</b>	_	$\sqrt{}$		
Triple Standard	<b>/</b>	/	<b></b>		
Quad Standard	<b>_</b>	<b>/</b>	<b>_</b>		
Deep	<b>_</b>	_	$\sqrt{}$		
Duo	<b>_</b>	_/	_/		
Spacer or 3D		/	<b>_</b>		
Duo Spacer		/	$\sqrt{}$		
Fillet					
Duowrap	<b>V</b>	<b>V</b>	<b>V</b>		
Duo Spacer Fillet	<b>√</b>	\/ \/ \/	\/ \/ \/		

MOUNTS	SMALL	MEDIUM	LARGE
Paperwrap		$\sqrt{}$	
3D-Groove	_	_/	_
Atoll			V
Double Groove	/	$\sqrt{}$	<b>_</b>
Luxe	_/	_/	_
Double Luxe	/	_	<b>V</b>
Fillet Overlay			
Spacer Overlay		$\sqrt{}$	<b>_</b>
Paperwrap Overlay			_
Duo Overlay	<b>V</b>	V	V

# Metallico






MOUNTS	SMALL	DEEP	SQUARE
Standard	<b>√</b>	$\sqrt{}$	<b></b>
Double Standard	<b>_</b>	<b>_</b>	_
Triple Standard	$\sqrt{}$	$\sqrt{}$	<b></b>
Quad Standard	$\sqrt{}$	$\sqrt{}$	<b></b>
Deep	$\sqrt{}$	$\sqrt{}$	<b></b>
Duo	$\sqrt{}$	<b>_</b>	_
Spacer or 3D	$\sqrt{}$	<b>_</b>	<b></b>
Duo Spacer	$\sqrt{}$	<b>_</b>	<b></b>
Fillet			
Duowrap	$\sqrt{}$	$\sqrt{}$	$\sqrt{}$

WIOOTIC COTTIONTOCIONS				
MOUNTS	SMALL	DEEP	SQUARE	
Paperwrap	$\sqrt{}$	$\sqrt{}$	$\sqrt{}$	
3D-Groove	$\sqrt{}$	<b>_</b>	_	
Atoll		$\overline{}$	_	
Double Groove	$\sqrt{}$	$\sqrt{}$	$\sqrt{}$	
Luxe	<b>_</b>	<b>_</b>	<b>_</b>	
Double Luxe	<b>V</b>	<b>_</b>	_	
Fillet Overlay				
Spacer Overlay	$\sqrt{}$	$\sqrt{}$	$\sqrt{}$	
Paperwrap Overlay		$\sqrt{}$	_	
Duo Overlay	$\sqrt{}$	$\sqrt{}$	<b>_</b>	

# Milan



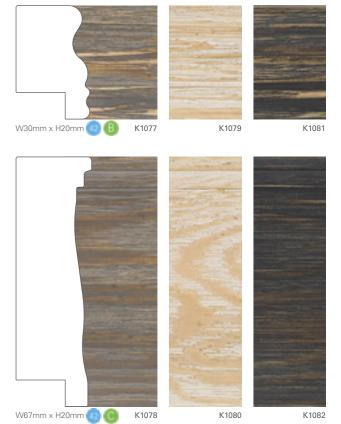
### Mount combinations

MOUNTS	MEDIUM	IV
Standard	_	Р
Double Standard	<b></b>	3
Triple Standard	_	Δ
Quad Standard	_	
Deep	_	L
Duo	_	D
Spacer or 3D	$\sqrt{}$	F
Duo Spacer	_	S
Fillet	_	Р
Duowrap	_	D

MOUNTS	MEDIUM
Paperwrap	<b>√</b>
3D-Groove	V
Atoll	
Double Groove	_
Luxe	<b>_</b>
Double Luxe	/
Fillet Overlay	
Spacer Overlay	
Paperwrap Overlay	
Duo Overlay	<b>_</b>

# Natur





# Morocco



W68mm x H30mm



### Mount combinations


WIOOTIC COTTIONTOCION.			
MOUNTS	MEDIUM	LARGE	
Standard	/	$\sqrt{}$	
Double Standard	/	$\sqrt{}$	
Triple Standard	/	<b>_</b>	
Quad Standard	/	<b>V</b>	
Deep	/	$\sqrt{}$	
Duo	/	$\sqrt{}$	
Spacer or 3D	/	$\sqrt{}$	
Duo Spacer	/	<b>_</b>	
Fillet			
Duowrap	/	<b>_</b>	

MOUNTS	MEDIUM	LARGE
Paperwrap	<b>_</b>	$\sqrt{}$
3D-Groove	_	$\sqrt{}$
Atoll		$\sqrt{}$
Double Groove	/	<b>√</b>
Luxe	$\sqrt{}$	$\sqrt{}$
Double Luxe	_	$\sqrt{}$
Fillet Overlay		
Spacer Overlay	/	$\sqrt{}$
Paperwrap Overlay		<b>V</b>
Duo Overlay	V	<b>V</b>

MOUNTS	MEDIUM	LARGE	MOUNTS
Standard	$\sqrt{}$		Paperwrap
Double Standard	$\sqrt{}$	$\sqrt{}$	3D-Groove
Triple Standard	<b></b>	<b>_</b>	Atoll
Quad Standard	<b></b>	<b>_</b>	Double Groov
Deep	$\sqrt{}$	$\sqrt{}$	Luxe
Duo	_	$\sqrt{}$	Double Luxe
Spacer or 3D			Fillet Overlay
Duo Spacer			Spacer Overla
Fillet			Paperwrap Ov
Duowrap	<b></b>	<b>V</b>	Duo Overlay

E

### Opus




### Mount combinations

Widelic Collidinations						
MOUNTS	SMALL	MEDIUM	LARGE	BEVEL	WIDE	
Standard	<b></b>	<b>_</b>	$\checkmark$	<b>_</b>	_	
Double Standard	<b>_</b>	_	<b>V</b>	<b>_</b>	<b>_</b>	
Triple Standard	<b>_</b>	_	$\checkmark$	<b>V</b>	<b>_</b>	
Quad Standard	$\sqrt{}$	$\sqrt{}$	$\sqrt{}$	<b>_</b>	<b>_</b>	
Deep	<b>_</b>	<b>_</b>	$\sqrt{}$	<b>_</b>	<b>_</b>	
Duo	<b>_</b>	<b>_</b>	<b>V</b>	<b>V</b>	<b>_</b>	
Spacer or 3D		_	$\checkmark$	<b>V</b>	<b>_</b>	
Duo Spacer		$\sqrt{}$	$\checkmark$	$\sqrt{}$	<b>_</b>	
Fillet						
Duowrap	_/	_/	<b>_</b>	_/	_/	

MOUNTS	SMALL	MEDIUM	LARGE	BEVEL	WIDE
Paperwrap		/	$\sqrt{}$	$\sqrt{}$	<b>_</b>
3D-Groove	<b>_</b>	/	$\sqrt{}$	$\sqrt{}$	/
Atoll		/	<b>V</b>		<b>_</b>
Double Groove	$\sqrt{}$	_	$\sqrt{}$	$\sqrt{}$	_
Luxe	$\sqrt{}$	_	$\sqrt{}$	$\sqrt{}$	_
Double Luxe	<b>V</b>	/	$\sqrt{}$	$\sqrt{}$	<b>_</b>
Fillet Overlay					
Spacer Overlay		_	$\sqrt{}$	$\sqrt{}$	_
Paperwrap Overlay		<b>V</b>	<b>V</b>		<b>V</b>
Duo Overlay	<b>V</b>	/	<b>V</b>	<b>√</b>	<b>V</b>

# Ranger





MOUNTS	SMALL	DEEP	SQUARE	MOUNTS
Standard	$\sqrt{}$	<b>√</b>	<b>_</b>	Paperwrap
Double Standard	/	<b>V</b>	_	3D-Groove
Triple Standard	/	<b>_</b>	<b>_</b>	Atoll
Quad Standard	_	<b>_</b>	_	Double Groov
Deep	/	<b>_</b>	_	Luxe
Duo	/	<b>_</b>	_	Double Luxe
Spacer or 3D		<b>_</b>	_	Fillet Overlay
Duo Spacer		<b>_</b>	_	Spacer Overla
Fillet				Paperwrap Ov
Duowrap	<b>V</b>	V	<b>V</b>	Duo Overlay

.,,,,,,,,,,,,,,,,,,,,,,,,,,,,,,,,,,,,,,					
MOUNTS	SMALL	DEEP	SQUARE		
Paperwrap		<b>_</b>	<b></b>		
3D-Groove	<b>_</b>	<b>_</b>	<b>_</b>		
Atoll		$\sqrt{}$	<b>_</b>		
Double Groove	$\sqrt{}$	<b>_</b>	<b>_</b>		
Luxe	_/	<b>_</b>	<b>_</b>		
Double Luxe	/	<b>_</b>	<b></b>		
Fillet Overlay					
Spacer Overlay		<b>_</b>	<b>_</b>		
Paperwrap Overlay		<b>_</b>	<b>_</b>		
Duo Overlay	<b>√</b>	<b>V</b>	<b></b>		

# Shades








# Venice





K770 W53mm x H22mm



### Mount combinations

MOUNTS	SMALL	MEDIUM	LARGE	SQUARE		
Standard	<b>_</b>	<b>_</b>	$\sqrt{}$	<b>_</b>		
Double Standard	$\sqrt{}$	<b>_</b>	<b>_</b>	<b>_</b>		
Triple Standard	<b>V</b>	<b>-</b>	<b>_</b>	<b>_</b>		
Quad Standard	<b>_</b>		<b>_</b>	<b>V</b>		
Deep	$\sqrt{}$	<b>_</b>	$\sqrt{}$	$\sqrt{}$		
Duo	$\sqrt{}$	<b>_</b>	$\sqrt{}$	<b>_</b>		
Spacer or 3D	$\sqrt{}$		<b>V</b>	<b>_</b>		
Duo Spacer	<b>_</b>		<b>V</b>	<b>_</b>		
Fillet	$\sqrt{}$	$\sqrt{}$	$\sqrt{}$	$\sqrt{}$		
Duowrap	1	1	_/	1		

MOUNTS	SMALL	MEDIUM	LARGE	SQUARE
Paperwrap	$\checkmark$		$\sqrt{}$	$\sqrt{}$
3D-Groove	<b>V</b>		<b>_</b>	<b>_</b>
Atoll	<b>V</b>			<b>V</b>
Double Groove	<b>V</b>	/	<b>V</b>	$\sqrt{}$
Luxe	$\sqrt{}$	_/	<b>_</b>	$\sqrt{}$
Double Luxe	<b>_</b>	_/	<b>_</b>	_
Fillet Overlay	<b>V</b>		<b>V</b>	<b>V</b>
Spacer Overlay	<b>V</b>		<b>V</b>	$\sqrt{}$
Paperwrap Overlay	$\sqrt{}$		$\sqrt{}$	$\sqrt{}$
Duo Overlay	<b>√</b>		<b>√</b>	_/

### Mount combinations


MOUNTS	MEDIUM	LARGE	
Standard	$\sqrt{}$	<b>_</b>	
Double Standard	$\sqrt{}$	<b>_</b>	
Triple Standard	<b>_</b>	<b>_</b>	
Quad Standard	$\sqrt{}$	<b></b>	
Deep	$\sqrt{}$	<b>_</b>	
Duo	_	<b>_</b>	
Spacer or 3D	<b>_</b>	$\sqrt{}$	
Duo Spacer	$\sqrt{}$	<b></b>	
Fillet			
Duowrap	<b>V</b>	V	

WIGOTIC COTTION TO CLOTTS			
MOUNTS	MEDIUM	LARGE	
Paperwrap	$\checkmark$	$\sqrt{}$	
3D-Groove	_	<b>_</b>	
Atoll	$\sqrt{}$	$\sqrt{}$	
Double Groove	$\sqrt{}$	<b>_</b>	
Luxe	$\sqrt{}$	<b>_</b>	
Double Luxe	$\sqrt{}$	$\checkmark$	
Fillet Overlay			
Spacer Overlay	$\sqrt{}$	$\checkmark$	
Paperwrap Overlay	<b></b>	<b></b>	
Duo Overlay	<b>V</b>	<b>V</b>	

# Vermont



7956 W/26mm x H/20mm















Zen







Wiodile Comonidations				
MOUNTS	SMALL	MEDIUM	LARGE	
Standard	<b>_</b>	<b>/</b>		
Double Standard	_	/	_	
Triple Standard		/	<b></b>	
Quad Standard		/	<b>_</b>	
Deep	<b>_</b>	/	$\sqrt{}$	
Duo		/	_	
Spacer or 3D		/		
Duo Spacer		/		
Fillet				
Duowrap		/	/	


MOUNTS	SMALL	MEDIUM	LARGE
Paperwrap		$\sqrt{}$	
3D-Groove		_	$\sqrt{}$
Atoll			
Double Groove	$\sqrt{}$	_	<b>V</b>
Luxe	<b>_</b>	/	$\sqrt{}$
Double Luxe		_	$\sqrt{}$
Fillet Overlay			
Spacer Overlay		_	
Paperwrap Overlay		$\sqrt{}$	
Duo Overlay		$\sqrt{}$	$\sqrt{}$

Mount	combinations

MOUNTS	MEDIUM	LARGE
Standard	$\sqrt{}$	$\sqrt{}$
Double Standard	/	$\checkmark$
Triple Standard	/	$\sqrt{}$
Quad Standard	/	$\sqrt{}$
Deep	/	$\sqrt{}$
Duo	/	$\sqrt{}$
Spacer or 3D		
Duo Spacer		
Fillet		
Duowrap	<b>_</b>	<b>√</b>


MOUNTS	MEDIUM	LARGE
Paperwrap		
3D-Groove	<b>V</b>	_
Atoll		
Double Groove	<b>_</b>	_
Luxe	<b>_</b>	<b>_</b>
Double Luxe	<b>_</b>	$\sqrt{}$
Fillet Overlay		
Spacer Overlay		
Paperwrap Overlay		
Duo Overlay	<b>_</b>	<b>√</b>

### Mount combinations



# Accent layers & V grooves

Any combination can have an accent layer or V grooves. An accent layer is a contrasting colour mount layer that is positioned immediately under the topmost layer. V grooves are scored into the mount board surface for added interest.





### Personalisation



Replicate your signature using a pen plotter. Signature applications are available in pencil, black and silver pen, or have your signature debossed!

Replicate a signature with a self-inking stamp. Stamps can be purchased from a third party provider and will require testing before forwarding to us.





lext to complement an image(s) can be added using a pen plotter. There are a number of set fonts to choose from.

Take a look at our website for details



# Mount Layouts All sizes shown in inches

PRINT SIZE FRAME SIZE

9X6

32X12

34X13

32X12

34X13

FRAME SIZE REF

15X12 (5X4) 24X20 D508

16X16

20X20

30X24

D360


D350

D361

D351



PRINT SIZE	FRAME SIZE	REF
6X4	9X7	D024
7X5	10X8	D021
8X6	10X8	D001
8X6	12X10	D016
10X7	14X11	D017
10X8	12X10	D002
10X8	14X12	E106
10X8	15X13	D005
12X8	16X12	D018
16X12	20X16	D009
18X12	24X18	D026
18X14	24X20	E110
20X16	24X20	D011
20X24	30X24	D014
20X30	30X40	D028



PRINT SIZE	FRAME SIZE	REF
7X7	11X11	E038
10X10	18X18	D183
12X12	16X16	D102
16X16	20X20	D103
16X16	24X24	D182
001/00	0.4\/0.4	D101



 PRINT SIZE
 FRAME SIZE
 REF

 5X5
 24X24
 D803

 6X6
 28X28
 E092

### A small selection of the hundreds of options available.....



PRINT SIZE	FRAME SIZE	REF
6X4	9X23	D343
8X6	30X11	D303
9X6	32X12	D363
10X8	34X13	D353

30X11

32X12

34X13

D302

D362

D352

8X6

9X6



PRINT SIZE	FRAME SIZE	REF
15X10 (6X4)	33X15	D64
16X12 (7X5)	40X18	D64



PRINT SIZE	FRAME SIZE	REF
15X10 (6X4)	33X15	D641
16X12 (7X5)	40X18	D642





15X12 (5X4) 24X20 D502





15X12 (5X4) 24X20 D503



# Printing

Printing is available to complement our full assembly framing service and is an integral part of the manufacturing process for the other products that we offer. We do not colour correct or edit images, we simply print the file as we receive it.


- Large format colour inkjet printer Epson CP1000
- Canvas Fine Art
- Ultra White Pearlescent
- Large upload capacity via the website
- Adobe 98 & SRGB colour space accepted
- Jpeg & Tiff files accepted
- Test printing packs available

# Giclée Printing

The word Giclée is derived from the French verb gicler meaning "to squirt or spray". Giclée is used to describe a fine art digital printing process combining pigment based inks with high quality paper. Giclée prints are printed on a variety of substrates or mediums, the most common being cotton rag. This fibrous paper transforms a photograph into a painterly, soft image that adds a classy, decorative feel making it perfect for everything from portfolios to art prints for exhibitions.

Surprisingly, amongst our peer group we were the first to routinely offer fine art printing. We now regularly deliver high quality print runs for artists, illustrators and photographers alike.





### Can't find what you're looking for? Make a **Bespoke** layout!

We have developed software that enables design of your own mount layouts online. Store them for repeated use or simply modify them as required.







# Mounted prints

You don't always need a frame. A mounted print can look exceptional if it is presented well. Mounts cut to any size, images printed to any size and supplied with a choice of backing for a neat finish. Computerised signatures can be applied along with an option to deboss.

Part of a society/association? We can help with your qualification panels, speak to us about costs and ideas as we offer reduced rates on sots of mounts.


### Box Installation

Images are laminated and framed in a range of mouldings standing 31mm deep.

The layouts available have been designed to sit together within a single presentation box. Instantly the recipient gets the wow factor when the box is opened. The consumer then has the option of hanging them in the format of our design or however they choose.

- 31mm frame depth
- Satin lamination
- Pearlescent prints available


#### See layout options opposite



### Tek Installation

Images are framed in your choice of colour TEK frames behind glass or with a mount inside. Choose from a Standard or Deep mount combination and then select from some standard templates.

See layout options opposite







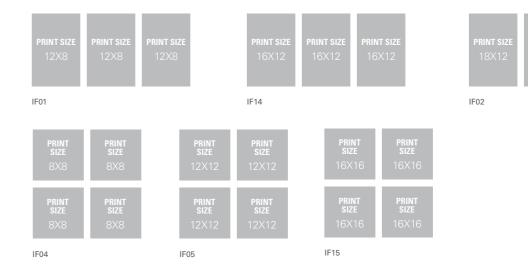






### Information

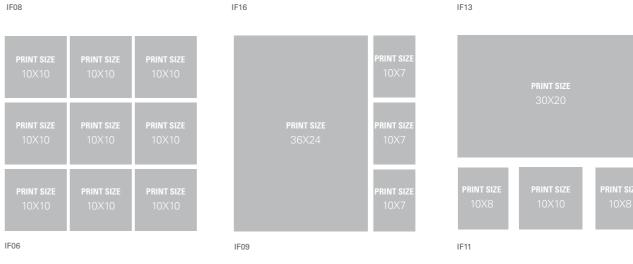
The mouldings marked with an asterisk have a natural hardwood veneer. The appearance of natural wood is not constant. At point of order there may be variances in both colour and grain. With age, all finishes will oxidise and darken.

# Installation layouts









	PRINT SIZE 30X15	
PRINT SIZE 10X8	<b>PRINT SIZE</b> 10X10	PRINT SIZE 10X8

IF17

### Box Frame

Prints are laminated onto 3mm PVC foam board at any size up to 48X36. The laminated print is then placed into a linear moulding. There is a range of composite mouldings that are ideal as a cost-effective yet attractive solution.

- 54mm or 31mm frame depth
- Satin lamination
- Pearlescent prints available
- Sizes up to 48 x 36 inches





# Canvas Wraps

A canvas wrap offers a display option with warmth. Utilising a poly cotton blend material softens the image whilst bringing it to life. Available as a full image wrap or with coloured edges, the depth of the canvas is also optional.

Available at any size up to 48X36 inches, they all have several coats of matt lacquer applied prior to stretching. The canvas is stretched, by hand, over a solid wood frame faced with board to prevent the canvas deforming during handling. Flush fixings allow the canvas to hug the wall.



30mm (shallow) or 55mm (deep)

### Blocks



The blocks are made of MDF and can be ordered at any size from 8X8 up to 48X36. Prints are laminated directly onto the blocks which can then be finished in a choice of appearances to suit budget and taste.

# Desktop Blocks

Made as our other Block products but with the addition of a stand, easy to use and looks great!







- 18mm deep
- Satin lamination
- 7 edges available
- Pearlescent prints available

### **Block Colours**




















**Block Installation** 

See layout ontions below All sizes shown in inches

					See ia	ayout option	s below. All sizes	snown in in
<b>PRINT SIZE</b> 10X10	<b>PRINT SIZE</b> 10X10	<b>PRINT SIZE</b> 10X10	PRINT SIZE 12X8	PRINT SIZE 12X8	PRINT SIZE 12X8		T SIZE PRINT SIZE X12 16X12	PRINT SIZE 16X12
<b>PRINT SIZE</b> 10X10	<b>PRINT SIZE</b> 10X10	PRINT SIZE 10X10		PRINT	PRINT	IF14	PRINT	PRINT
			SIZE 8X8	SIZE 8X8	<b>SIZE</b> 12X12	<b>SIZE</b> 12X12	16X16	<b>SIZE</b> 16X16
<b>PRINT SIZE</b> 10X10	<b>PRINT SIZE</b> 10X10	<b>PRINT SIZE</b> 10X10	SIZE	PRINT SIZE 8X8	PRINT SIZE 12X12	PRINT SIZE 12X12	PRINT SIZE 16X16	PRINT SIZE 16X16
IEOG			IE04		IEOE		IE1E	

# Edge

Minimalist products are in vogue. For some, whilst the sharp look is important, it can appear a little stark. This is when an Edge solution is useful. Edge is available in a number of finishes, painted woods, foils and real wood veneer wraps. Available with either Canvas Wrap or Block inner sat down within the frame, drawing the viewers eye to the image within.





Canvas wrap in Edge

